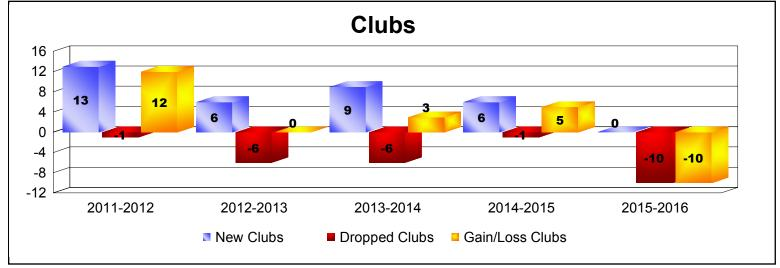
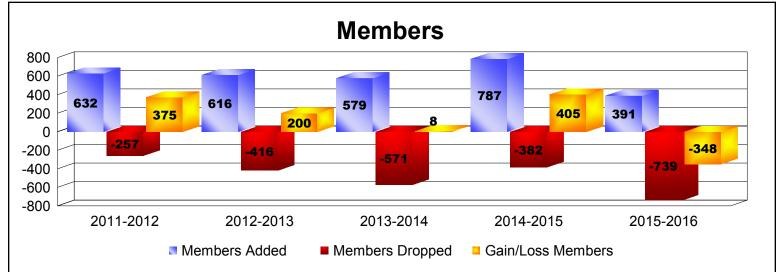
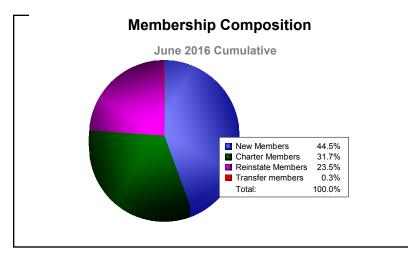
District 317 E

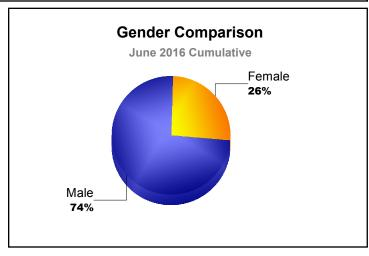
As of June 2016 Cumulative

Year	New Clubs	Dropped Clubs	Gain/ Loss Clubs	New Members	Charter Members	Reinstate Members	Transfer Members	Total Member Added	Total Members Dropped	Gain/ Loss Members
2011-2012	13	-1	12	334	277	17	4	632	-257	375
2012-2013	6	-6	0	428	138	38	12	616	-416	200
2013-2014	9	-6	3	229	257	86	7	579	-571	8
2014-2015	6	-1	5	514	183	64	26	787	-382	405
2015-2016	0	-10	-10	174	124	92	1	391	-739	-348
Average	7	-5	2	336	196	59	10	601	-473	128









MBR0065 Page 1 of 1 9/15/2016 10:44:53AM